

Johnson Short Duration Fixed Income

AS OF: DECEMBER 31, 2022

INVESTMENT OBJECTIVE:

Our primary objective across all duration mandates is to outperform the market with comparable volatility by utilizing our proprietary and unique Quality-Yield investment approach and the deep experience and continuity of our investment team.

INVESTMENT PHILOSOPHY:

Our Short Duration Fixed Income investment philosophy is based on the following beliefs:

- We believe bonds should act like bonds, especially during periods of economic or market stress.
- We believe combining both quality and yield produces superior, risk-adjusted returns.

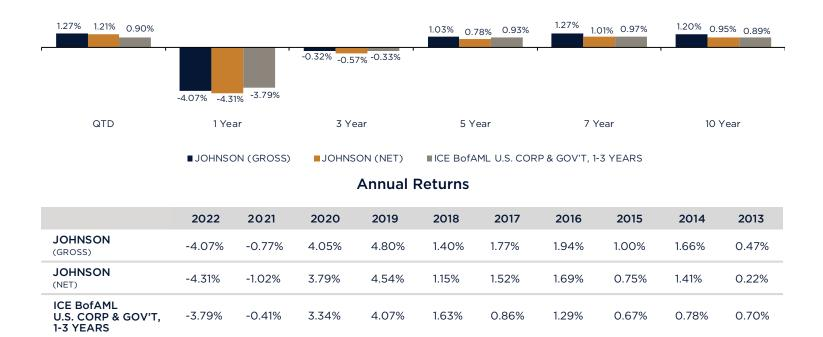
PORTFOLIO OVERVIEW:

- 100% Investment Grade securities
- Typical duration between 80% - 120% of ML 1-3 G/C Index
- Diversification by sector, issuer and maturity
- Expected annual turnover between 30% 50%
- Typical portfolio holds between 60 - 80 securities
- No derivatives, no junk, no foreign currency exposure

COMPOSITE PERFORMANCE:

Johnson Short Duration Fixed Income

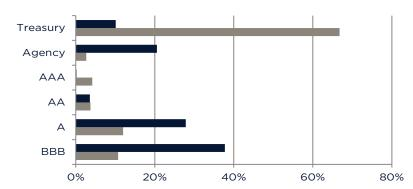
Periods ending 12/31/2022



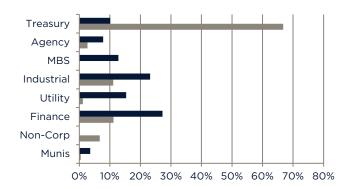
For more information on our products and services please contact a member of our Sales & Client Service Team at 513.389.2770.

Emily Fox, CAIA, Senior Director, Institutional Business Development, efox@johnsonasset.com Irene Tsai, CFA, CFP, ChFC, CLU, Director, Intermediaries & Client Service, itsai@johnsonasset.com Justin Goldstein, CAIA, Director, Intermediaries & Client Service. igoldstein@johnsonasset.com

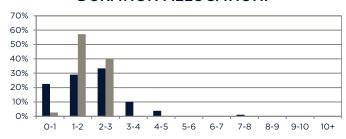
QUALITY WEIGHTINGS:



SECTOR WEIGHTINGS:



DURATION ALLOCATION:



| PORTFOLIO SUMMARY | JOHNSON | ICE BofAML U.S. CORP & GOV'T, 1-3 YEARS |
|---------------------------------|---------|---|
| COUPON | 2.96% | 2.20% |
| YIELD TO MATURITY | 4.82% | 4.71% |
| WEIGHTED AVG. MATURITY (IN YRS) | 2.11 | 1.93 |
| WEIGHTED AVG. DURATION (IN YRS) | 1.93 | 1.83 |

JOHNSON SHORT DURATION

ICE BofAML U.S. CORP & GOV'T, 1-3 YRS

ALL DATA IS AS OF 12/31/2022 SOURCE: BONDEDGE

FIXED INCOME STRATEGY TEAM:

Jason Jackman, CFA

- Chief Executive Officer
- 30 Years Industry Experience

Brandon Zureick, CFA

- Director & Portfolio Manager
- 15 Years Industry Experience

Michael Leisring, CFA

- Chief Investment Officer-Fixed Income & Portfolio Manager
- 25 Years Industry Experience

David Theobald, CFA

- Senior Portfolio Manager
- 15 Years Industry Experience

Ryan Martin, CFA

- Portfolio Manager
- 9 Years Industry Experience

Johnson Asset Management (JAM) is a division of Johnson Investment Counsel, Inc. ("JIC"), an independent and privately owned Midwestern based investment advisory firm registered with the Securities and Exchange Commission. Johnson Asset Management manages institutional separate account portfolios for a wide variety of for-profit and nonprofit organizations, public agencies, public and private retirement plans, and personal trusts of all sizes. It may also serve as sub-adviser for mutual funds. JIC's fees are available upon request and may be found in our Form ADV Part 2A. Performance data quoted herein represents past performance. Past performance does not guarantee or indicate future results. All data is current as of December 31, 2022 unless otherwise noted. Returns and net asset value will fluctuate. To determine if this strategy is appropriate for you, carefully consider the investment objectives, risk factors, and expenses before investing. Individual account management and construction will vary depending on each client's investment needs and objectives. Investments employing JIC's strategies are NOT insured by the FDIC or by any other Federal Government Agency, are NOT Bank deposits, are NOT guaranteed by any Bank or any Bank affiliate, and MAY lose value, including possible loss of principal.

Johnson Asset Management claims compliance with the Global Investment Performance Standards.

The Short Duration Fixed Income composite includes all fee paying, fully discretionary, actively managed institutional fixed income portfolios with a minimum value of \$500,000 and an investment objective of short duration, investment grade taxable fixed income. The benchmark for this composite is the Merrill Lynch 1-3 Year G/C Index. The Merrill Lynch 1-3 Year Corporate/Government Bond Index includes publicly issued U.S. Treasury debt, U.S. government agency debt, taxable debt issued by U.S. states and territories and their political subdivisions, debt issued by U.S. and non-U.S. corporations, non-U.S. government debt and supranational debt.

JAM's policies for valuing portfolios, calculating performance and preparing compliant presentations, as well as a complete list of composite descriptions are available upon request. Please contact our office at 513.389.2770 or 3777 West Fork Road, Cincinnati, OH 45247.

All returns reflect the reinvestment of investment income (dividends and/or interest) and capital gains. Valuations and returns are stated in U.S. dollars. Trade date accounting is used. Portfolio returns are calculated using time weighed return methodology on a monthly basis. Net returns shown reflect gross performance less the highest fee schedule for this strategy.

Actual client returns would also be reduced by brokerage commissions, custodial fees, and other client paid expenses detailed in JIC's Form ADV Part 2A.